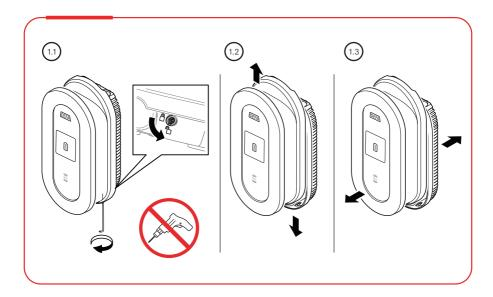
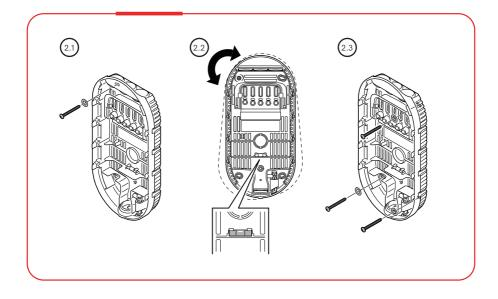
## **DEFA Power**<sup>™</sup>

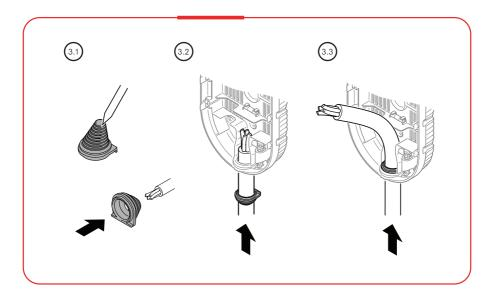
## Quick installation guide

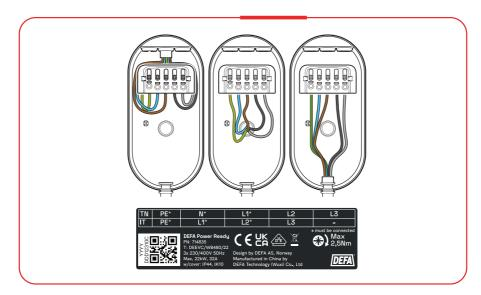


**DEFA Power - get started** 

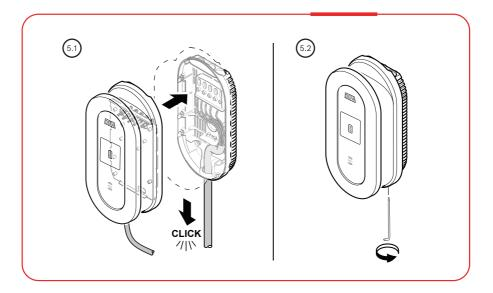












6





Smartphone or tablet (Android or iOS).

6.1) Go to the App Store or Google Play Store, by scanning the QR code shown on the display and below, and download the Power Setup app.





- 6.2 Open the Power Setup app on your smartphone or tablet.
- 6.3) Select the type of configuration needed for your installation and follow the steps and guide in the Power Setup app.